charlotte

Double Wardrobe 2 Drawers, 2 Doors



charlotte Double Wardrobe

2 Drawers, 2 Doors

The Charlotte Collection is the perfect fit for any traditional senior living environment. Gently radiused corners and OG edging protects fragile skin, while the styling uplifts and restores the spirit. Raised cabinetry promises ease of cleaning below case goods.



Model: CHWR22 34.5W 23.75D 71H

Features



OG Edging Finish 3/8" OG Edging Finish is found on the doors, drawers, and toe of

this collection.



Decorative Frieze The decorative carved band at the top adds an air of distinction



Door Hinges provide a smooth motion.



Drawers 100° self-closing, kitchen- Are constructed with both grade Blum® Euro Hinges dowel and mechanical fasteners for additional strength. 100lb static and dynamic load Euro Drawer Slides allow for easy opening and closing.




Clothes Rod Standard clothing rod may be attached at ADA height of 48" from the floor.



Other Wardrobe Styles Charlotte wardrobes include a number of Single and Double styles.

Statement of Line





CHWR01R 25W 23.75D 71H




CHWR11L 25W 23.75D 71H




CHWR11R 25W 23.75D 71H



25W 23.75D 71H



25W 23.75D 71H



34.5W 23.75D 71H



34.5W 23.75D 71H



CHWR22 34.5W 23.75D 71H





